

Gerald R. Ford School of Public Policy, University Of Michigan

National Poverty Center Working Paper Series

#04-5

April 2004

Declining Employment among Young Black Less-Educated Men: The Role of Incarceration and Child Support

Harry J. Holzer, Georgetown University and Urban Institute

Paul Offner, Urban Institute

Elaine Sorensen, Urban Institute

This paper is available online at the National Poverty Center Working Paper Series index at: http://www.npc.umich.edu/publications/working_papers/

Any opinions, findings, conclusions, or recommendations expressed in this material are those of the author(s) and do not necessarily reflect the view of the National Poverty Center or any sponsoring agency.

Declining Employment Among Young Black Less-Educated Men:

The Role of Incarceration and Child Support

Harry J. Holzer Georgetown Univ. Urban Institute

Paul Offner Urban Institute

Elaine Sorensen Urban Institute

April 2004

We are grateful to the Charles Stewart Mott Foundation for their financial support of this project. We thank Julie Fritts, Kate Pomper, Melissa Powell, and Jorge Ugaz for outstanding research assistance. We also thank Steven Levitt and Kevin Reitz for providing us their data on prison overcrowding lawsuits and sentencing reforms across states respectively; and we thank Irwin Garfinkel, Peter Gottschalk, Lauren Rich, and seminar participants at the APPAM meetings (2003) and the Kennedy School summer workshop on Inequality for helpful comments. Our coauthor Paul Offner passed away on April 20, 2004.

Abstract

In this paper, we document the continuing decline in employment and labor force participation of black men between the ages of 16 and 34 who have a high school education or less. We explore the extent to which these trends can be accounted for in recent years by two fairly new developments: 1) The dramatic growth in the number of young black men who have been incarcerated; and 2) Strengthened enforcement of child support policies. We use micro-level data from the Current Population Survey Outgoing Rotation Groups (CPS-ORG), along with state-level data over time on incarceration rates and child support enforcement, to test these hypotheses. Our results indicate that post-incarceration effects and child support policies both contribute to the decline in employment activity among young black less-educated men in the last two decades, especially among those aged 25-34.

I. Introduction

During the 1990's, employment rates among young and less-educated minority women – particularly African-Americans – increased quite dramatically. This increase is generally attributed to a combination of welfare reform policies, expansions of the Earned Income Tax Credit (EITC) and other supports for working poor families, as well as a very robust labor market during that time period (Meyer and Rosenbaum, 2001; Blank, 2003).

In contrast, the employment rates of young less-educated black men continued their long secular decline during this time period. Though young less-educated black men did benefit from the economic boom of the 1990's, and the wages of those in the labor force seemed to rise in this period, the boom was not sufficient to offset the negative secular trend that has been reducing employment and labor force activity among these young men for the past several decades Furthermore, there has been little good evidence to date about why this trend has continued in the 1990's, despite positive trends in educational attainment and reductions in criminal activity for this group.¹

In this paper, we explore the effects on the labor force activity of young lesseducated black men from two relatively recent developments: 1) The dramatic rise in the fractions of young black men who have been incarcerated during the past two decades; and 2) Growing enforcement of child support orders in that time period. Both of these

¹ See Freeman and Rodgers (2000) and Holzer and Offner (2002) for a discussion of these trends for men ages 16-24. Both of these articles provide evidence that the boom did raise employment rates among young black men, but the latter clearly indicates that the increases were not great enough to offset the group's long-term secular decline in employment. In that paper, much of that secular decline remains unexplained, despite controls for local workforce occupational structure and demographics. The recent evidence on wage growth among young black men (e.g., Chandra, 2000; Juhn 2003) suggests that their estimated relative earnings growth in recent years has been inflated somewhat by declining labor force participation among the less-skilled. For earlier reviews of literature on this topic see Smith (2000) and Holzer (2000).

factors disproportionately affect young black men; and both are likely to limit the employment rates of those affected. But, until now, little good empirical evidence has been generated that links these developments to the general decline in employment activity for this population.

In this paper we hope to provide such evidence. We begin below by documenting the continuing decline in employment and labor force participation among young black less-educated men, and why previous explanations in the literature for this development do not seem to work for the 1990's. We then discuss the likely negative effects of incarceration and child support policies on these employment outcomes.² We review the previous literature on both issues, and discuss its strengths and limitations.

We then describe the data we will use to address these issues. We have merged state-level data over the past two decades on black incarceration rates as well as enforcement of child support policies into data from the Outgoing Rotation Groups of the Current Population Survey (CPS-ORG). After providing some summary results on employment rates during this period as well as incarceration and child support policies, we present the results of our estimated regressions linking the latter to the former. In particular, we use a 3-year lag on black male incarceration rates as a proxy for the presence of ex-offenders in the black male population of each state, as well as contemporaneous child support data. We provide estimates of these equations estimated by Ordinary Least Squares (OLS) and also by Difference-in-Difference (DD) methods, where the latter are based on differences between estimated effects for young less-

² Since those who are incarcerated do not appear in the usual calculations of employment rates for the civilian noninstitutionalized population; and since the decision to participate in crime is, in any event, jointly determined with employment outcomes and not necessarily causally related; we focus instead on

educated black men and white men. We provide some additional evidence from a series of Hausman tests to confirm that the variation in lagged incarceration and child support policies are indeed exogenous; and we provide additional evidence that the child support policy index that we use do affect child support outcomes at the state level. Finally, we conclude with some discussion of the implications of these findings for public policy.

II. Recent Trends in Male Employment

We begin by documenting the continuing decline in employment and labor force participation among young less-educated black men. In Figures 1 thru 4, we plot employment and labor force participation rates of young and less-educated black, white and Hispanic men for the period 1979-2000. Figures 1 and 2 present employment-to-population ratios and labor force participation rates for those aged 16-24; while Figures 3 and 4 present comparable plots for those aged 25-34. In both cases, the sample consists of those with high school or less education who are not currently enrolled in school.³ The period in question includes two recessions (1981-82 and 1990-92) as well as three cyclical peaks in 1979, 1989 and 1999-2000.

The results show that employment and labor force participation rates among young white and Hispanic less-educated men are fairly comparable to one another, but these rates among comparable young black men have lagged behind those of the other two groups over the entire period. Employment rates for all three groups show some cyclical movements, with declines in the early 1980's and 1990's for each; cyclical

post-incarceration effects among those who are released from prison (i.e., those usually known as "exoffenders").

³ The question of whether or not school enrollment decisions should be treated as exogenous here, and the implications of doing so, are addressed below.

movements in labor force participation are less pronounced. But the gaps in employment and especially labor force activity between young black men and the other groups widen over time. During the 1990's, employment rates among white and Hispanic young men stabilize, after declining somewhat in the 1980's; these declines have been analyzed elsewhere, and have been attributed to declining real wages experienced by these groups.⁴ But the declines experienced by young blacks are greater during that decade than for the other groups of men, and they continue during the 1990's. If anything, the decline in labor force activity for the black 16-24 year olds is greater in the 1990's than the 1980's, despite the stronger economy of the latter period and the higher educational attainments of young blacks. Among the 25-34 year olds, the decline in the 1990's in labor force activity is much less pronounced, but still noticeable.

And, since these calculations are based only on those currently in the civilian noninstitutional population, they ignore the large numbers of young black men currently incarcerated. Indeed, incarceration rates among young black men are now roughly 12% for the age groups considered here (Bureau of Justice Statistics, 2003); this, along with the well-known undercount of young black men relative to other groups, implies that the observed employment rates of young black men may be overstated by as much as 20%.

We also note that the decline in employment of young black men in the 1990's is not well accounted for by factors that have been emphasized in the literature of earlier decades. This literature has emphasized a variety of factors, such as disappearing industrial jobs, falling real wages, skill gaps between whites and blacks, competition

⁴ See Juhn (1992) and Devereux (2003) on this issue. Whether real wages really declined over this period or simply stagnated depends on one's judgment of the extent to which the Consumer Price Index and other indices overstate inflation (see Schultz, 2003); but the decline in their wages relative to those of more - educated men and women more broadly is not in dispute.

from women and immigrants, and alternative income through crime, in accounting for differences in employment (as well as wages) between black and white men.⁵ But gaps in skills, as measured by test scores, were lower for the cohort entering the labor market in the 1990's than for earlier ones. Real wages, after being stagnant or falling for roughly two decades, began climbing once again for all workers, especially the less-skilled, in the late 1990's; and crime rates fell strongly during the decade.⁶ Though blue-collar and/or manufacturing jobs continued to decline as a share of the economy, these factors seem to account for relatively little of the declining employment of young black men. Recent evidence also casts doubt on the importance of substitution by women or immigrants as a major factor. And, of course, the strength of the labor market should have disproportionately raised employment among young black men, relative to most other groups, given their greater sensitivity to cyclical swings in the economy.⁷

III. Incarceration and Child Support: Potential Effects and Empirical Evidence

Both incarceration rates and child support enforcement grew dramatically in the 1980's and especially the 1990's. Both forces were disproportionately concentrated on the community of young black men. For instance, 5% of all black men were incarcerated as of 2002, relative to just 2% for Hispanic men and under 1% for all white men. Among young black men, the incarceration rate was 12%. These rates, of course, reflect incarceration at any point in time. Among those who are not currently incarcerated,

⁵ See Holzer op. cit. for a review of evidence on these matters.

⁶ See Juhn (2003) for recent evidence on trends in real wages; Hauser and Huang (1996) for evidence on trends in test scores; and Freeman (1999) for evidence on falling crime rates.

⁷ Most studies (e.g., Hamermesh and Bean, 1998) find little evidence of strong substitution between immigrants and blacks in the labor market. While Borjas (1986) found evidence of substitution between adult women and younger black men, Blank and Gelbach (2002) found little evidence of strong effects more recently.

Freeman estimates that 22% of all black men have been previously incarcerated – which suggests that, among the younger cohorts, the rates might reach 30 % or more.⁸ Furthermore, one-fourth of less-educated black women aged 16-24 and one-half of those aged 25-34 are custodial mothers of children with a father living elsewhere; these rates are much higher than for any other demographic group and suggest that a high percentage of young black men are noncustodial fathers.⁹

Why would incarceration and child support have negative effects on the employment and labor force activity of young black men? As noted earlier, incarceration itself draws young men out of the noninstitutional population, and thus does not directly affect measured employment; if anything, it might actually *raise* the measured employment rate, by eliminating from the sample those young men whose employment prospects were the weakest.¹⁰ In contrast, the effects of previous incarceration on the employment prospects of ex-offenders is likely to be more negative. For one thing, the skills and personal characteristics of these men are very poor. While some factors – such as high school completion and cognitive skills – likely reflect pre-incarceration characteristics, others – such as poor work experience, habits, and employment networks – more likely reflect the effects of incarceration *per se*. The high rates of substance abuse among this population might also be partly reinforced by the incarceration spell.

Furthermore, employers are much less likely to hire ex-offenders than other groups of comparably skilled workers. Using data from employer surveys, Holzer *et. al.* (2002, 2003) have documented that employers are much more averse to hiring

⁸ See Freeman (2003) for these calculations. Since incarceration rates have risen steeply in recent years, and such incarceration is mostly concentrated among younger black men, we infer that the fraction of men under 40 with criminal records significantly exceeds the average for all age groups in that population.

individuals with criminal records than any other group of disadvantaged workers. There are a variety of reasons for this – such as prohibition by law (federal or state) in particular occupations; employer fears about potential legal liability if an offender does harm to a customer or coworker; employer fears about their own property and physical safety; etc.¹¹

Furthermore, employers seem more averse to hiring black men with criminal records than comparable white men. Pager (2003) conducted an audit study of employers in the Milwaukee area, in which matched pairs of black and white applicants with and without criminal records applied for jobs. She found that offenders got significantly fewer offers than non-offenders in either racial group, but that black ex-offenders found it especially difficult to get jobs.¹² And the aversion to hiring ex-offenders might even limit job options for young black men who do not have criminal records. Holzer *et. al.* (2002) have found that employers who do not actually check criminal records hire fewer black men than those who do – consistent with the idea that those employers are discriminating statistically against young black men in the absence of explicit information on exactly who has or has not been an offender.

Previous empirical evidence largely bears out the notion that ex-offender status limits employment opportunities for young men. Some studies find strong negative effects on their employment rates (e.g., Freeman, 1992) while others find them instead on

⁹ See the Bureau of Justice Statistics (2003). Child support tabulations are from the 2000 Current Population Survey-Child Support Supplement.

¹⁰ See Katz and Krueger (1999).

¹¹ The occupations most likely to exclude those with criminal records include those involving any kind of child, elder or patient care; as well as those involving the handling of finances or interstate movement of goods. For a review of court cases and legal issues surrounding employer liability for damages caused by an employee who is an ex-offender see Holzer et. al. (2003).

¹² In her study, 34% and 14% of white and black men respectively who had not been offenders received job offers in the time period under study, while the comparable rates for offenders were 17% and 5%. The sample was not large enough to show a significant interaction effect between race and exoffender status though the magnitudes of the findings suggest such an interaction.

earnings (Grogger, 1995; Kling et. al., 2001). But, assuming that the labor supply of these young men is quite sensitive to expected wage rates (Holzer, 1986; Grogger, 1997), then it is likely that anything that depresses their earnings should ultimately also lower their rates of employment and labor force participation. Furthermore, while much of this literature assumes that the biases in these estimates are likely to be towards finding negative effects of past incarceration on employment outcomes (because of unobserved personal characteristics that will be negatively correlated with incarceration but positively with employment), other biases (e.g., from measurement error in self-reported rates of criminal activity) might go in the opposite direction.¹³

With regards to child support, the growing establishment and enforcement of child support orders tends to raise the expected value of the order against non-custodial parents, by raising the probability that any such order will have to be paid if one has regular earnings. Furthermore, these orders constitute a large tax on the earnings of low-income noncustodial fathers. Child support orders for low-income noncustodial fathers are in the range of 20-35 percent of income (Pirog et. al., 1998). When combined with payroll taxes and phase-out ranges for food stamp benefits, the marginal tax rates on these men are often as high as 60-80% (Primus, 2002). If noncustodial fathers are behind in their child support, states will garnish up to 65% of their take home pay to cover their child support payments, which is the federal limit on wage garnishment for debt purposes (Mincy and Sorensen, 1998; Sorensen and Oliver, 2002).¹⁴

¹³ See Holzer et. al. (2002) for extensive discussion of these biases. For discussions of self-report bias of criminal activity and how it varies by race see Viscusi (1986) and Hindelang et. al. (1981). To the extent that employers fail to hire non-offenders because they cannot distinguish them from offenders, a bias towards zero in estimated negative effects will be reinforced.

¹⁴ If child support orders are not readjusted for many low-income fathers when their earnings rise, the statutory marginal rate may not be the effective one. The most important effective rates may be the ones

Of course, the extent to which high marginal tax rates discourage labor supply depends on the elasticity of labor supply for any given group. While most studies have found labor supply elasticities of prime-age middle-class men that are close to zero (e.g., Ehrenberg and Smith, 2000), they seem to be larger for low-wage workers and especially for low-wage young black men, whose participation in the labor market might be quite sensitive to perceived risks and returns in the legal and illegal (or "underground") economies.¹⁵ As an example, if a quarter to a half of all young black men are non-custodial parents who face marginal tax rates of about .30 because of child support orders; and if labor supply elasticities are in the range of 0.4-1.0; then labor supply of the overall group might be reduced by anywhere from 3 to 15 percent as a result. If substantial fractions of the noncustodial fathers are in arrears, the negative effects would be even larger.¹⁶

But, to date, the empirical evidence on these issues has been fairly weak. While there is fairly strong evidence that more stringent enforcement of child support policy raises child support payments to families and reduces participation on welfare (e.g., Garfinkle *et. al.*, 1998; Freeman and Waldfogel, 2001; Huang *et. al.*, 2002; Sorensen and Hill, 2004), we have had less clear evidence on its effects on the labor supply of lowincome men. In particular, Freeman and Waldfogel (2000) find little evidence of labor

between zero and any positive earnings that trigger the payment of orders at average rates of about 25% for those paying on time and 65% for those in arrears.

¹⁵ See Juhn et. al. (1991) for evidence of larger labor supply elasticities among low-wage workers in general, and Grogger (1997) for strong evidence on young men choosing between legal and illegal work.
¹⁶ This discussion assumes that the non-custodial parents can escape undetected into the underground

¹⁶ This discussion assumes that the non-custodial parents can escape undetected into the underground economy, and that their incentives to pay child support for their children are limited either because of their weak ties to their children or because their children are on public assistance and thus they receive little, if any, of the child support paid on their behalf.

supply effects, though their study suffers from a number of data limitations.¹⁷

IV. Data and Estimation Issues

For our estimates below we have used data from the Current Population Survey Outgoing Rotation Groups (CPS-ORG) for the period 1979-2000. We limit our sample to young less-educated men – i.e., those aged 16-34 who have a high school diploma or less – in the civilian noninstitutional population. We also focus on those who are not currently enrolled in school. While excluding the enrolled in a period of rising school enrollments could cause biases in our estimated employment trends over time, we have found in earlier work that these effects are small empirically.¹⁸

As in Figures 1-4, the primary outcome variables in which we are interested are whether each of these young men is employed and whether he participates in the labor force.¹⁹ In these data, we can control for certain personal characteristics of the young men themselves, such as their age and educational attainment (where the latter is limited to whether or not they have a higher school degree); as well as a number of characteristics of the local labor markets in which these young men reside - such as the unemployment rate, occupational composition, and demographics of the workforce – at the metropolitan level.²⁰

¹⁷ They use data only from the 1986 and 1991 Survey of Income and Program Participation (SIPP). Separate estimates for white and black men are not provided, and the measures of state-level enforcement activity that they use capture only a few of the policies in our index.

¹⁸ In a period of rising enrollments, their exclusion from the sample might lower the average quality of those who remain nonenrolled over time. But in Holzer and Offner (2002), controlling for enrollment rates of young blacks at the metropolitan level had very little effect on estimated trends in employment among the nonenrolled over time.

¹⁹ Following Clark and Summers (1982), we ignore the distinction between those unemployed v. out of the labor force here.

²⁰ The unemployment rates used here are published estimates from the Bureau of Labor Statistics while the other metropolitan-area variables are calculated from the CPS data on our own. For more information on these see Holzer and Offner, op. cit.

We have also appended state-level data on incarceration of black men and child support policies in each year to these data. The incarceration rates we use are the percentages of the black male population in each state and year that are incarcerated, lagged by three years.²¹ Since the average length of a prison stay for an offender before release is about 3 years (Travis *et. al.*, 2001), the lagged rate should capture the flow of black ex-offenders in the state's population in any given year.

Of course, for our purposes we would prefer to have a measure of the *stock* of all ex-offenders in every state and in each year, rather than its annual *flow*. However, to our knowledge no such measure exists.²² Summing the annual flow across different years would be inappropriate, given the high rates of recidivism in the population of ex-offenders over time and that the absence of such data before the 1980's would severely truncate our analysis. On the other hand, an annual flow in a measure that is highly autocorrelated (as this one is) and which closely fits the relevant age group should serve as a reasonable proxy for the stock measure.²³ Still, it is important to remember (as we noted above) that the magnitudes of both incarceration and ex-offenders in the population will be much higher for younger cohorts of black men than for all cohorts combined.

To measure child support policy at the state level, our primary variable of interest is an index of state activities in any state designed to establish paternity and extract child support payments from noncustodial parents. Our index is simply the sum of six 0-1

²¹Data from BJS on incarceration rates by race are available starting in 1981; and thus 3-year lagged data are available only from 1984 onwards.

²² Christopher Uggen of the University of Minnesota has generated some estimates of ex-offenders at the state level, though not for different years. His measures also include those on felony probation, many of whom have not been incarcerated. See Uggen and Manza (2002).

²³ For example, the correlation between contemporaneous incarceration rates of young black men and the 3year lagged value of this variable is about .80. Since the average age of prisoners at the time of release is roughly 30, a measure that captures annual releases will accurately reflect the flow into our sample of young males aged 16-34.

measures on whether a state undertakes each of a set of activities that includes: 1) universal wage withholding for noncustodial fathers; 2) the establishment of presumptive guidelines for support orders; 3) interception of state income tax refunds from those who are delinquent in payment; 4) having an in-hospital paternity establishment program; 5) presumptive use of genetic testing to establish paternity; and 6) use of the "New Hire Directory" recently established by the U.S. Department of Health and Human Services to identify non-custodial parents at their places of work. Similar indices have been used in the empiric al literature on child support cited above, though our index has been modified in a number of ways from those previous efforts.²⁴

Figures 5 and 6 plot the mean values of black incarceration rates and child support enforcement indices respectively at the state level over time. Figure 5 clearly shows a steep upward trend in incarceration rates of black men, with a noticeable upward shift in the trend in the late 1980's. Figure 6 also demonstrates the rising enforcement of child support orders over time, with some acceleration in the upward trend occurring in the second half of the 1980's and especially in the 1990's.

Using these data, our estimated equations are as follows: 1) $\text{EMP}_{ijkt} = f(X_{ijkt}; X_{jt}; \text{INCARC}_{k,t-3}; \text{CS}_{kt}; \text{TIME}_t; \text{STATE}_k) + u_{ijkt}$ 2) $\text{LF}_{ijkt} = g(X_{ijkt}; X_{jt}; \text{INCARC}_{k,t-3}; \text{CS}_{kt}; \text{TIME}_t; \text{STATE}_k) + v_{ijkt}$ where EMP and LF denote whether the individual in question is employed or in the labor force respectively; the X refer to various personal or metropolitan-level characteristics;

²⁴ The timing of the policy measures is based on whether the activity in question was in effect as of July 1 of each year. Our index is based on more variables than that used by Freeman and Waldfogel, while it contains fewer than that used by Huang et. al. The latter contains three variables for withholding wages and two for guidelines (advisory v. presumptive) while we use only the strictest and broadest of these in each case; they also use the right to establish paternity until age 18 (which we consider ineffectual) while we add in-hospital paternity establishment and the use of the "New Hire" directory, both of which were generally enacted by the states in the mid-to-late 1990s.

INCARC and CS refer to incarceration rates and the various child support policy variables respectively; TIME represents a set of year dummies and STATE represents a set of state dummies; and i, j, k, and t denote the person, metro area, state and year respectively. All versions of Equations 1) and 2) are estimated as linear probability models (which differ very little from some logit models that we have estimated), and reported standard errors are adjusted for clustering at the state level (using Huber-White methods).

Before moving onto the estimated results of these equations, we briefly address a few econometric issues. For one thing, the exogeneity of the incarceration variables might be questionable here, since incarceration (and crime) might be functions of employment rates as well as vice versa. However, our primary focus is on a 3-year lagged incarceration rate. While this variable is unlikely to be strictly endogenous with respect to contemporaneous employment rates, it might still be correlated with the error term if states with severe employment problems for young black men generate high rates of incarceration over time.

However, we report results from Hausman tests below that generally indicate that the lagged incarceration rate appears to be exogenous in these equations. We use two sets of potential instrumental variables (IV's) to generate these tests: 1) A set of variables measuring state-level limits on incarceration generated by overcrowding legislation, as used by Levitt (1996); and 2) Another set of variables measuring sentencing reforms at the state level (Reitz, 2004).²⁵ We discuss these variables in greater detail below, and argue that they are appropriate as potential IV's. Furthermore, our inclusion of state and time dummies in all estimated equations, as well as time-varying measures of relevant

14

labor market characteristics at the metropolitan level, further strengthens our confidence that we have controlled for many of the local factors that could lead our lagged incarceration measures to be correlated with the error term.

Another concern might involve unobserved heterogeneity across states. While the state dummies will control for state characteristics that are fixed over time, we might also be concerned about time-varying characteristics that might be correlated with child support policy and/or incarceration at the state level. To deal with this problem, we present some "difference-in-difference" (or DD) estimates below, in which we pool our sample of young black men with comparable samples of young whites, and estimate the effect of lagged incarceration and child support policy on the employment rates of blacks relative to those of these other groups. In doing so, we attribute all observed effects of these variables on whites to unobserved heterogeneity, and infer the effects on blacks only from any additional effects that these variables have on that group.²⁶ This likely leads to the understatement of effects for blacks, particularly on child support, since our estimates of the fractions of whites who are non-custodial fathers (especially in the 25-34 age group) are not trivial; these estimates thus generate lower bounds to the true effects.²⁷

Finally, to ensure that our child support measures are really capturing the effects of policy on the expected values of child support payment, we provide some additional estimates of their effects on other measures of child support outcomes, such as numbers

²⁵ We thank Steve Levitt and Kevin Reitz for sharing their data with us.

²⁶ In most cases, DD estimates are based on interactions between the variables of interest and dummy variables for being black, with the estimated effects coming only from the interaction terms. In our case, we have estimated effects on separate samples of young white and black men and used the differences in coefficients between them to infer the DD effect, since our Chow tests strongly rejected the pooling of these samples.

²⁷ Calculations from the CPS Child Support Supplement indicate that the percentages of young white wo men with high school or less education who are single mothers are 9% and 24% among those aged 16-24 and 25-34 respectively.

of cases with collections (relative to the number of single mothers in any state) and total collections per state within the public child support collections system.

V. Estimation Results: Summary Statistics and Regressions

Table 1 presents means and standard deviations on the key dependent and independent variables we use in our analysis. These include the employment/population and labor force participation rates of less-educated young black men, broken down separately by age group (16-24 v. 25-34); as well as personal variables (age and high school graduation rates), metropolitan area variables (local unemployment rate and percent of the labor force accounted for by blue-collar occupations and by Hispanics or females), and key state-level variables reflecting trends in incarceration and child support policy. We present these data pooled over all years (i.e., 1979-2000) as well as for three specific periods that mark business cycle peaks (i.e., 1979, 1989, and 1999-2000).²⁸

The data confirm many of the trends over time that appeared in Figures 1-6. Employment and labor force participation rates of young black men declined during both the 1980's and 1990's, especially among those aged 16-24. The declines for the youngest group accelerated in the 1990's, while they are more mixed for the older group (with employment rates flattening but participation rates declining at roughly the same rate as in the earlier decade). The metropolitan-level variables reflect the gradually improving unemployment rates over the two decades, but the continued decline of blue-collar jobs as a share of the labor market and the growth of women and especially Hispanics in the labor force.

²⁸ Unfortunately, data on incarceration for black males were available only beginning in 1981, and thus lagged rates only begin in 1984.

The state-level variables also show that incarcerated rates grew quite dramatically among black men over the two decades, as did child support enforcement efforts. Indeed, by the end of the 1990's the six activities included in our state index were being implemented by virtually all states, which constituted a sharp increase in activity even from 1989.

To what extent did these higher incarceration rates and growing enforcement of child support orders influence the employment and labor force activities of young black men? Table 2 provides OLS regression estimates of Equation 1) above for employment and of Equation 2) for labor force participation. Table 3 presents the DD estimates for the same equations, based on differences between estimates for young black and white men. All reported estimates are derived from linear probability models. Separate estimates appear for those aged 16-24 and those aged 25-34 in each table. Robust (i.e., Huber-White) standard errors appear in parentheses.

Results from three specifications of each estimated equation are presented. The first includes our lagged incarceration measure but not the child support index; the second includes the child support index but not lagged incarceration; and the third includes both. We present results from all three specifications because of the high correlation of these two measures with state and time dummies and with each other.²⁹ As noted above, all specifications include state and time dummies, as well as controls for time-varying demographic and labor market characteristics of metropolitan areas.

The results of Tables 2 and 3 generally provide support for the hypothesis that previous incarceration limits the employment and labor force activity of young black men. Results are generally stronger for labor force participation than for employment,

17

perhaps since the former is a cleaner measure of labor supply than the latter; results are also generally stronger for those aged 25-34, among whom the concentrations of exoffenders are non-custodial fathers are generally larger.

The estimated effects of lagged incarceration on employment are generally negative but not significant among those aged 16-24, while those on labor force participation are mostly significant. Among those aged 25-34, estimated effects on both measures are generally significant. The inclusion of controls for child support policy in these equations has little effect on these estimates, and DD estimates are similar to or a bit larger than OLS estimates. The estimated magnitudes of these coefficients are generally in the range of .6 to 1.5. Since each percentage point of lagged incarceration in our independent variable corresponds to as much as 6 percentage points of ex-offenders in the population of young black men (since incarceration rates for the overall black male population new average about .05 and the percentages of ex-offenders in the young black male population are roughly .30), these magnitudes imply that each additional percentage point of ex-offenders in the population reduces employment and labor force participation by about .10-.25 percentage points, which seems plausible and consistent with earlier research (by Freeman and others) that we note above.

The estimated effects of child support policy on employment and labor force participation of young black men are more sensitive to specification changes and estimation methods. All coefficients are negative and significant when we do not also control for previous incarceration rates; the estimated magnitudes of effects on labor force activity decline somewhat when we move from OLS to DD estimates, though (as we noted earlier) the latter might be lower bounds to the true effects.

²⁹ State and time dummies account for 80-90% of the variation in each of these variables.

When we control for lagged incarceration, the estimated effects of child support weaken considerably. Given the correlations between the two measures, it is somewhat difficult to interpret this finding. Estimated effects for those aged 16-24 generally disappear and even turn positive (though almost never significant, especially when estimated by DD). But effects among those aged 25-34 remain negative, and labor force effects remain significant whether estimated by OLS or DD. These estimates were also quite sensitive to exactly how we specified controls for time, though they were negative and generally significant as well.³⁰

As for the control variables in our equations, virtually all of their estimated effects have the anticipated signs and many are significant. Higher age and high school diplomas among the youth tend to raise their employment and labor force activity, while higher unemployment rates in the metropolitan area tend to reduce them. The shares of local employment accounted for by blue-collar jobs and by Hispanics or women generally tend to reduce black male activity as well, though only the last of these three estimated effects is consistently significant.³¹

How large are the estimated effects of lagged incarceration and child support policy on employment and labor force activity of young black men, and to what extent might they account for observed negative trends in the latter over time? In Table 4 we present some calculations in which we multiply the coefficient estimates of Tables 2 and 3 by changes in lagged incarceration and child support enforcement activity over time from Table 1. The results indicate that the roughly 3-percentage point increase in lagged

³⁰ We estimated equations in which the time dummies were replaced with linear, quadratic or cubic time trends, as well as separate linear trends for the 1980's and 1990's. Results are available from the authors. ³¹ These results are available from the authors. They do not differ greatly between the OLS and DD equations. Similar estimates also appear in Holzer and Offner (2002). In that paper we show that these

incarceration from the early1980's through the year 2000 reduced employment of young black men by 2-4 percentage points and labor force participation by 3-5 points. Estimates of the effects of child support are more varied (especially in equations that controlled for incarceration), but for those aged 25-34 the effects on labor force activity consistently imply declines of about 4 percentage points as well.

Of course, the actual declines in such activity are larger for the younger cohort (.10 and .13 for employment and labor force participation respectively) than for the older one (.07 and .09 respectively) during that time period. The results thus suggest that the effects of past incarceration and child support enforcement might account for most of the declines in labor force activity among the 25-34 year old group, and a good deal less among the younger one. But since incarceration and non-custodial parenthood are so much higher among the former group, this is not surprising. If anything, some of their effects on the young might be indirect, perhaps by reducing their expectations of future labor market success.

VI. Testing our Policy Variables

The estimates presented above suggest a link between previous incarceration and child support enforcement, on the one hand, and declining labor force activity among young black less-educated men, on the other. But some questions remain. For one thing, the extent to which lagged incarceration is exogenous with respect to employment outcomes might be subject to doubt. And whether child support policy is really driving

variables account for fairly little of the trends over time in employment and labor force activity among young black men.

these results, as opposed to some unobserved variables among blacks that are correlated with child support, might be questionable as well.

To address the issue of potential endogeneity in lagged incarceration, we present the results of some Hausman tests that we have performed. In these tests, we estimate the significance of differences between OLS and IV estimates. This can be done by including the residual from the first-stage IV estimates as an additional independent variable in the second-stage structural equation (Wooldridge, 2002). Tests of statistical significance on these residuals are thus tests of whether we can reject the hypothesis that OLS and IV estimates are the same, which is equivalent to rejecting the hypothesis that our incarceration measure is exogenous.

Of course, these tests depend importantly on the quality of potential IV's. As noted earlier, we use two sets of variables in our tests below: one generated by Levitt and representing state litigation on overcrowding that has limited incarceration in some states; and one generated by Reitz on state-level sentencing reforms. The former set of variables reflect six possible stages of potential litigation in states where such litigation has been introduced and where limits on incarceration were imposed: a period of prefiling, filing, preliminary decisions by the courts, final decisions, further actions, and release from these restraints. In any given year, states where such litigation occurred might be in any one of these six stages, which are represented by a set of dummy variables. Levitt (1996) shows quite clearly that these variables are negatively related to incarceration rates, especially after filing has occurred and before release.

The sentencing variables include dummies for the abolition of parole, presumptive or voluntary sentencing guidelines for felonies, no or limited appellate

21

review of sentences, abolition of parole, and the existence of guidelines for intermediate offenses. Reitz (2004) has also shown, perhaps surprisingly, that reductions in court discretion on sentencing tend to reduce incarceration rates among blacks.

We provide some descriptive data on these IV's in Table A.1 of the Appendix. Twelve states had overcrowding litigation in the 1980's and 1990's, while fourteen states had implemented sentencing reforms by the end of our time period. The percentages of black men affected by these developments were about 12% at the peak of prison overcrowding litigation and roughly 15-30% by sentencing reforms at their peak.

Our Hausman test statistics - i.e., the coefficients and standard errors on the residual in the second stage equations - appear in Table 5. We present three sets of results – those using only the variables for overcrowding litigation as IV's, those using variables for sentencing reform only, and those using both. Results are presented separately for employment and labor force participation equations, and for those aged 16-24 and 25-34. We also present two specifications of each equation, both without and with the inclusion of the child support variable as an additional control.

The results indicate that, in the vast majority of cases, we cannot reject the hypothesis that lagged incarceration is exogenous with respect to employment outcomes. Indeed, for those aged 25-34 this is true for every test. Among those aged 16-24, results are a bit more mixed, but are similar to those for the 25-34 year old cohort when both overcrowding litigation and sentencing reform variables are used as IV's.

It is also noteworthy that the IV's performed reasonably well in the first stage equations we estimated as well. Specifically, both sets of variables were jointly significant at the .01 level in each case. The prison overcrowding litigation had uniformly

22

negative effects on incarceration among young black men, as Levitt had found for all demographic groups combined; the strongest negative effects were found for the periods in which preliminary or final decisions had been reached. The sentencing reform variables had more mixed effects, which varied according to whether or not the overcrowding litigation IV's were included in the equations.³²

Thus, our IV's look like plausible instruments, and give us greater confidence in the Hausman test results. As we noted earlier, the fact that all of our estimated equations include state and time dummies as well as controls for a range of time-varying labor market characteristics also strengthen our confidence in these results.

Finally, we explore the link between child support enforcement and other child support outcomes in Table 6. We present estimates of equations in which two such outcomes – the fractions of single mothers receiving collections and the total real dollar values of such collections – are the dependent variables while our child support index is the independent variable, along with state and time dummies. The child support outcomes are drawn, in part, from federal data collected by the Office of Child Support Enforcement (OCSE) at the U.S. Department of Health and Human Services.³³

The estimated results indicate strongly positive and significant relationships between child support outcomes and our index of enforcement activities. Furthermore, increases in our enforcement measure account for roughly 80% of the increases in

³² We found consistent positive effects of parole abolition and negative effects of guidelines for intermediate sanctions on black male incarceration rates, while the other coefficients varied with the specification. Our estimated equations included all of the sentencing reform variables in each specification, and so coefficients on individual variables might also be sensitive to the inclusion or exclusion of some. ³³ The child support outcomes used in these equations are derived from data on OCSE's IV-D program. Our

dependent variables represent the numbers of IV-D cases in which collections occur and the total (deflated) dollar values of these collections divided by estimates of the numbers of single mothers in each state and year, as estimated from 3-year moving averages in the CPS. Our estimated equations are also weighted by

collections over time. Thus, our child support index seems to be capturing the relevant set of policy activities that are driving child support outcomes across states, and which apparently have implications for the labor force activity of young black men as well.

VII. Conclusion

In this paper we estimate the effects of previous incarceration and strict child support policy enforcement on the labor force behavior of young black men. We find that past incarceration is strongly and negatively associated with such behavior. We also find some evidence that child support enforcement limits labor force activity, especially among those aged 25-34. In fact, our results imply that past incarceration and child support can account for most of the declines over time in labor force activity for this age group, though somewhat less among those aged 16-24. Our OLS and DD results are generally similar, while our Hausman tests also suggest that our results are not driven by potential endogeneity in our lagged incarceration variable.

As always, further research is needed to confirm these results and explore them in greater detail. For example, it would be nice to be able to supplement these state-level estimates with those based on micro-level data on young men and non-custodial fathers, so long as the biases discussed above can be dealt with. Better data on the levels of orders for low-income fathers would improve our ability to estimate effects for this important dimension of policy, as would good data on arrearages for low-income men.

And evidence on cost-effective programmatic efforts to combat these problems is sorely needed as well. One such effort that has been rigorously evaluated is the Parents'

the numbers of young black men in each state, so that states with very small black populations are not weighted equally with those having large populations.

Fair Share program, which had little positive impact on employment outcomes of lowincome fathers. But critics have questioned whether the employment services provided to fathers in that effort were very strong, and whether the incentives (or coercion) inducing fathers to participate were very powerful. Perhaps other such efforts must provide subsidized employment opportunities as well as services/training, and need to involve strong incentives or requirements that young men participate (Primus, 2002). Rigorous evaluations of programs aimed at ex-offenders – such as that provided by the Center for Employment Opportunities (CEO) in New York – are needed as well.³⁴

Beyond programmatic efforts, some broader policy changes might be needed to address the negative effects of incarceration and child support policy on employment of young black men. Regarding incarceration, policymakers at the state level should review the barriers to employment that they generate for ex-offenders, perhaps distinguishing those that are sensible from those that are strictly punitive and perhaps counter-productive (like drivers' license revocation and other bans on occupational licensing for those with criminal records). Efforts to link ex-offenders to the private sector labor market should begin while they remain incarcerated, by lessening restrictions on the ability of private employers to use inmate labor, especially in tight labor markets.³⁵ And the use of other tools, such as federally-sponsored bonding and tax credits to employers, should be explored further as well.

Regarding child support, states should be encouraged and assisted in efforts to review the practices by which child support orders are developed for low-income men –

³⁴ See Bushway (2003) for a review of evidence on the cost-effectiveness of employment programs aimed at ex-offenders. Programs generally provide support services, job placement assistance, training and (in the case of CEO) subsidized work experience.

often without any direct evidence of their potential earnings. Arrearage forgiveness efforts need to be explored for non-custodial fathers who make a good-faith effort to keep up with current orders – especially if arrears have accumulated while they were incarcerated or otherwise unable to work.

Of course, some of the employment declines we've observed here, especially among those aged 16-24, do not appear attributable to incarceration or child support policy. As we have indicated elsewhere (Holzer and Offner, 2004), a range of other policies would likely be needed as well to raise their employment rates. These might include efforts to improve education and training in this population as well as their incentives to accept low-wage jobs (for example, by expanding their eligibility for the EITC).

References

Anderson, Fredrik; Harry Holzer and Julia Lane. 2003. *Moving Up or Moving On: Workers, Firms and Advancement in the Low-Wage Labor Market*. Manuscript.

Aspen Institute, 2002. *Growing Together or Growing Apart*. Report by the Domestic Strategy Group.

Atkinson, Robert and Knut Rostad. 2003. "Can Inmates Become an Integral Part of the U.S. Workforce?" Paper presented at Urban Institute Reentry Roundtable, New York University, May.

Autor, David and Susan Houseman. 2002. "The Role of Temporary Help Agencies in Welfare to Work: Part of the Solution or Part of the Problem?" *Focus*, Vol. 22, No. 1, 63-70.

Blank, Rebecca. 2002. "Evaluating Welfare Reform in the United States." *Journal of Economic Literature*. Vol. 40, No. 4, 1105-66.

³⁵ See Atkinson and Rostad (2003). One way of encouraging such employment without exploiting the prisoners themselves is to provide them with coverage by the Fair Labor Standards Act for minimum and overtime wages.

Blank, Rebecca and Jonah Gelbach. 2002. Paper presented at the Extending Opportunity conference, May.

Borjas, George. 1986. "The Demographic Determinants of the Demand for Black Labor." In R. Freeman and H. Holzer eds. *The Black Youth Employment Crisis*. Chicago: University of Chicago Press.

Bound, John. 1986. "NBER-Mathematica Survey of Inner-City Black Youth: An Analysis of the Undercount of Older Youths." In R. Freeman and H. Holzer eds. *The Black Youth Employment Crisis*. Chicago: University of Chicago Press.

Bureau of Justice Statistics. 2003. Website.

Bushway, Shawn. 2003. "Reentry and Prison Work Programs." Paper presented at the Urban Institute Reentry Roundtable, New York University, May.

Chandra, Amitabh. 2000. "Labor Market Dropouts and the Racial Wage Gap." American Economic Review Papers and Proceedings. Vol. 90, No. 2, 333-38.

Clark, Kim and Lawrence Summers. 1982. "The Dynamics of Youth Unemployment." In R. Freeman and David Wise eds. *The Youth Labor Market Problem*. Chicago: University of Chicago Press.

Devereux, Paul. 2003. "Changes in Male Labor Supply and Wages." *Industrial and Labor Relations Review*. Vol. 56, No. 3, 409-28.

Ehrenberg, Ronald and Robert Smith. 2000. *Modern Labor Economics*. New York: Addison Wesley.

Freeman, Richard. 1992. "Crime and the Employment of Disadvantaged Youth." In G. Peterson and W. Vroman eds. *Urban Labor Markets and Job Opportunities*. Washington DC: The Urban Institute.

Freeman, Richard. 1999. "The Economics of Crime." In O. Ashenfelter and D. Card eds. *The Handbook of Labor Economics, Volume 3C*. Amsterdam: North Holland.

Freeman, Richard. 2003. "Can We Close the Revolving Door? Recidivism v. Employment of Ex-Offenders in the U.S." Mimeo, Harvard University.

Freeman, Richard and William Rodgers. 2000. "Area Economic Conditions and the Labor Market Outcomes of Young Men in the 1990's Expansion." In R. Cherry and W. Rodgers eds. *Prosperity for All? The Economic Boom and African Americans*. New York: Russell Sage Foundation. Freeman, Richard and Jane Waldfogel. 1998. "Does Child Support Enforcement Affect Male Labor Supply?" In Irwin Garfinkle, Sara McLanahan, Daniel Meyer and Judith Seltzer eds. *Fathers Under Fire*. New York: Russell Sage Foundation.

Freeman, Richard and Jane Waldfogel. 2001. "Dunning Delinquent Dads." *Journal of Human Resources*. Vol. 36, No. 2, 207-225.

Garfinkel, Irwin; Sara McLanahan, Daniel Meyer and Judith Seltzer. 1998. Fathers Under Fire. New York: Russell Sage Foundation.

Giloth, Robert ed. 2003. Workforce Intermediaries for the 21st Century. New York: American Assembly.

Gottschalk, Peter. 2001. Paper on gender gap in college enrollments. Presented at the Meeting of the Program on Inequality and Social Policy, Harvard University, June.

Grogger, Jeffrey. 1995. "The Effects of Arrests on the Employment and Earnings of Young Men." *Quarterly Journal of Economics*, Vol. 110, No. 1, 51-72.

Grogger, Jeffrey. 1997. "Crime and Market Wages." National Bureau of Economic Research Working Paper.

Hamermesh, Daniel and Frank Bean eds. 1998. *Help or Hindrance? The Economic Implications of Immigration for African-Americans*. New York: Russell Sage Foundation.

Hauser, Robert and Min-Hsuing Huang. 1996. "Trends in Black-White Test Score Differences." Institute for Research on Poverty Discussion Paper.

Hindelang, M.J.; T. Hirschi and J. Weis. *Measuring Delinquincy*. Beverly Hills: Sage Publications.

Holzer, Harry J. 2000. "Racial Differences in Labor Market Outcomes Among Men." In N. Smelser, W.J. Wilson and F. Mitchell eds. *America Becoming: Racial Trends and Their Consequences*. Washington D.C.: National Academy Press.

Holzer, Harry J. "Black Youth Nonemployment: Duration and Job Search." In R. Freeman and H. Holzer eds. *The Black Youth Employment Crisis*. Chicago: University of Chicago Press.

Holzer, Harry and Paul Offner. 2002. "Recent Trends in the Employment of Les-Skilled Young Men." Institute for Research on Poverty Discussion Paper.

Holzer, Harry and Paul Offner. 2004. "The Puzzle of Black Male Unemployment." *The Public Interest*. No. 154, Winter, 74-85.

Holzer, Harry; Steven Raphael and Michael Stoll. 2002. "How Do Crime and Incarceration Affect the Employment Prospects of Less-Educated Young Black Men?" Paper presented at Extending Opportunity Conference, Washington D.C., May.

Holzer, Harry; Steven Raphael and Michael Stoll. 2003. "Will Employers Hire Ex-Offenders? Employer Perceptions, Background Checks and their Determinants. In M. Pattillo, David Weiman and Bruce Western. *The Impact of Incarceration on Families and Communities*. New York: Russell Sage Foundation.

Huang, Chien-Chung; James Kunz and Irwin Garfinkel. 2002. "The Effect of Child Support Reform on Welfare Exits and Reentries." *Journal of Policy Analysis and Management*. Vol.. 21, No. 4, 557-76.

Juhn, Chinhui. 1992. "The Decline of Male Labor Force Participation: The Role of Declining Market Opportunities." *Quarterly Journal of Economics*, Vol. 107, No. 1, 79-121.

Juhn, Chinhui. 2003. "Labor Market Dropouts and Trends in the Wages of Black and White Men." *Industrial and Labor Relations Review*. Vol. 56, No. 4, 643-62.

Juhn, Chinhui; Kevin Murphy and Robert Topel. 1991. "Unemployment, Nonemployment and Wages: Why Has the Natural Rate Increased Through Time?" *Brookings Papers on Economic Activity*, No. 2, 75-142.

Katz, Lawrence and Alan Krueger. 1999. "The High Pressure U.S. Labor Market of the 1990's." *Brookings Papers on Economic Activity*. No. 1, 1-87.

Lane, Julia; Kelly Mikelson, Patrick Shakey and Douglas Wissoker. 2003. "Pathways to Work for Low-Income Workers: The Effect of Work in the Temporary Help Industry." *Journal of Policy Analysis and Management*. Vol. 22, No. 4, 581-98.

Kling, Jeffrey; David Weiman and Bruce Western. 2000. "The Labor Market Effects of Incarceration." Presented at the Urban Institute Reentry Roundtable, October.

Levitt, Steven. 1996. "The Effect of Prison Population Size on Crime Rates: Evidence from Prison Overcrowding Litigation." *The Quarterly Journal of Economics*, Vol. 111, No. 2, 319-52.

Meyer, Bruce and Daniel Rosenbaum. 2001. "Welfare, the Earned Income Tax Credit and the Labor Supply of Single Mothers." *The Quarterly Journal of Economics*, Vol. 116, No. 3, 1063-1114.

Mincy, Ronald and Elaine Sorensen. 1998. "Deadbeats or Turnips in Child Support Reform." *Journal of Policy Analysis and Management*. Vol.. 17, No. 1, 44-51.

Offner, Paul. 2002. Paper on Gender Gap on Blacks in College Enrollments. Mimeo.

Pager, Devah. 2003. The Mark of a Criminal Record. *American Sociological Review*. Forthcoming.

Pirog, Maureen; Marilyn Klotz and Katharine Byers. 1998. "Interstate Comparisons of Child Support Orders Using State Guidelines." *Family Relations* Vol. 47, pp. 289-95.

Primus, Wendell. 2002. "Improving Public Policies to Increase the Income and Employment of Low-Income Non-Resident Fathers." Mimeo.

Reitz, Kevin. 2004. "Questioning the Conventional Wisdom of Parole Release Authority." In Michael Tonry ed. *The Future of Imprisonment in the 21st Century*. London: Oxford University Press.

Schultz, Charles. 2003. "The Consumer Price Index: Conceptual Issues and Practical Suggestions." *Journal of Economic Perspectives*. Vol. 17, No. 1, 3-22.

Smith, James. 2000. "Race and Ethnicity in the Labor Market: Trends over the Shjort Term and Long Term." In N. Smelser, W.J. Wilson and F. Mitchell eds. *America Becoming: Racial Trends and their Consequences*. Washington D.C.: National Academy Press.

Sorensen, Elaine and Ariel Hill. 2004. "Single Mothers and their Child Support Receipt: How Well is Child Support Enforcement Doing?" *Journal of Human Resources*. Forthcoming.

Sorensen, Elaine and Helen Oliver. 2002. "Policy Reforms are Needed to Increase Child Support from Poor Fathers." The Urban Institute.

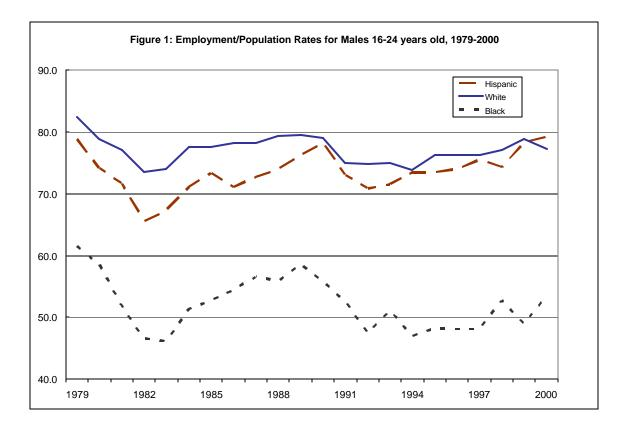
Travis, Jeremy; Amy Solomon and Michelle Waul. 2001. *From Prison to Home: The Dimensions and Consequences of Prisoner Reentry*. Washington D.C.: Urban Institute Press.

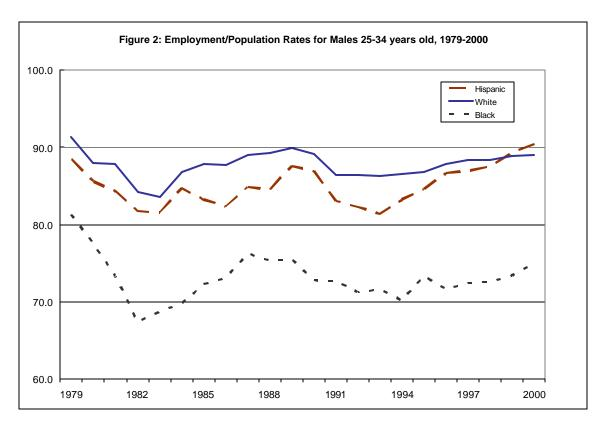
Uggen, Chris and Jeffrey Manza. 2002."The Political Consequences of Felon Disenfranchisement Laws in the U.S." Unpublished manuscript, University of Minnesota.

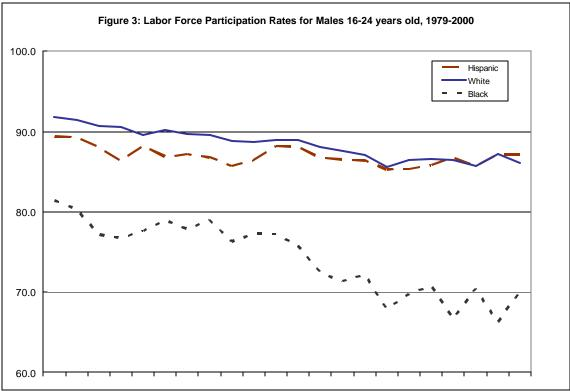
Viscusi, Kip. 1986. 'Market Incentives for Criminal Behavior.'' In R. Freeman and H. Holzer eds. *The Black Youth Employment Crisis*. Chicago: Univ.of Chicago Press.

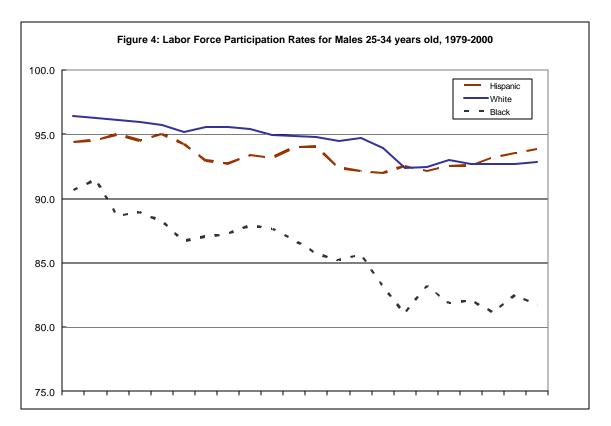
Western, Bruce and Becky Pettit. 2000. "Incarceration and Racial Inequality in Men's Employment." *Industrial and Labor Relations Review*. Vol. 54, No. 1, pp. 3-16.

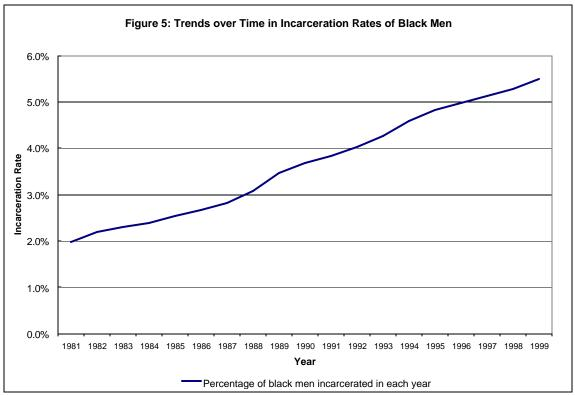
Wooldridge, Jeffrey. 2002. Introductory Econometrics. Thomson/Southwestern.











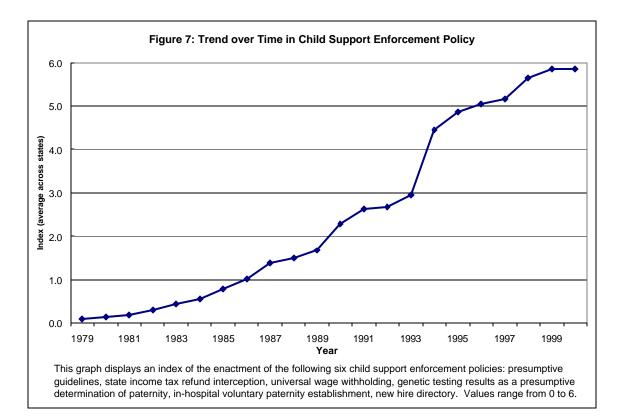


Table 1: Means and standard deviations - key variables (selected years)								
	1979-2000		1979		1989		1999-2000	
	Mean	St.dev.	Mean	St.dev.	Mean	St.dev.	Mean	St.dev.
Outcomes for black males								
Employment/Population								
16-24 years old	0.525	0.499	0.615	0.487	0.586	0.493	0.513	0.500
25-34 years old	0.731	0.444	0.813	0.390	0.755	0.430	0.742	0.438
Participation in Labor Force								
16-24 years old	0.753	0.431	0.814	0.389	0.772	0.419	0.682	0.465
25-34 years old	0.861	0.346	0.907	0.291	0.868	0.339	0.821	0.383
Personal variables								
Age	25.229	5.273	24.271	5.230	25.641	5.205	25.558	5.387
Graduated from High School	37.713	1.661	37.618	1.763	36.479	1.003	38.125	1.502
Metropolitan variables								
Unemployment rate	0.068	0.022	0.062	0.012	0.055	0.017	0.041	0.012
% of employment accounted by:								
Blue collar occupation	0.274	0.062	0.338	0.056	0.269	0.056	0.230	0.049
Hispanics	0.072	0.092	0.055	0.600	0.064	0.092	0.123	0.125
Females	0.449	0.022	0.419	0.015	0.453	0.018	0.468	0.019
State level variables								
Black male incarceration rate								
Current	0.034	0.015	0.0201/	0.007 ^{1/}	0.035	0.011	0.055	0.014
Three-year lag	0.033	0.014	0.020 ^{2/}	0.007 ^{2/}	0.027	0.009	0.051	0.012
Child Support Policy Index	2.101	2.012	0.094	0.292	1.674	0.752	5.845	0.362

Note: The data are from the Current Population Survey Outgoing Rotation Groups (CPS-ORG), 1979-2000, along with metropolitan and state-level data. The samples of young black males include only those who are not enrolled in school and have high school or less education.

The Child Support Policy Index ranges in value from 0 to 6 and is described in the text. Expenditures on child support enforcement are in thousands of 2000 dollars. All outcomes and personal variables are sample-weighted, while metropolitan and state-level variables are also weighted by the numbers of black males in each.

1/ These figures correspond to the year 1981.

2/ These figures correspond to the year 1984.

	Employment			Labor Force Participation			
<u>A. Ages 16-24</u> 1. Lagged incarceration rate	1 -0.680 (0.797)	2	<u>3</u> -0.580 (0.804)	1 -0.953 * (0.706)	2	3 -0.784 (0.713)	
2. Child Support Policy Index		-0.781 *** (0.264)	0.606 (0.658)		-0.927 *** (0.227)	1.024 ** (0.583)	
R ² N	0.1514 16,482	0.1416 26,393	0.1515 16,482	0.1385 16,482	0.1364 26,393	0.1386 16,482	
B. Ages 25-34 1. Lagged incarceration rate	-0.758 (0.610)		-0.803 * (0.616)	-1.401 *** (0.490)		-1.512 *** (0.495)	
2. Child Support Policy Index		-1.029 *** (0.224)	-0.289 (0.537)		-1.394 *** (0.174)	-0.704 * (0.432)	
R ² N	0.0790 21,578	0.0789 30,704	0.0790 21,578	0.0718 21,578	0.0706 30,704	0.0719 21,578	

Other independent variables include the personal and metropolitan variables listed in Table 1, as well as state dummy variables. Huber-White standard errors appear in parentheses. Coefficients on child support variables are multiplied by 100. The symbols *, **, and *** represent significance levels of 10%, 5% and 1%, respectively.

Table 3: Employment and Labor Force Participation Equations for Young Black Men: Difference-in- Difference (DD)							
Employment Labo				Labor	Force Participation		
<u>A. Ages 16-24</u> 1. Lagged incarceration rate	<u>1</u> -1.051 (0.860)	<u>2</u>	<u>3</u> -0.959 (0.867)	<u>1</u> -1.442 ** (0.749)	<u>2</u>	<u>3</u> -0.981 * (0.745)	
2. Child Support Policy Index		-0.687 *** (0.287)	0.089 (0.715)		-0.448 ** (0.241)	0.450 (0.609)	
B. Ages 25-34 1. Lagged incarceration rate	-0.949 * (0.647)		-1.290 ** (0.664)	-1.292 *** (0.513)		-1.403 *** (0.518)	
2. Child Support Policy Index		-1.062 *** (0.238)	-0.075 (0.579)		-0.937 *** (0.182)	-0.734 * (0.449)	

Note: To obtain Difference-in-Difference results, we subtracted coefficients from equations for young white men from those for young black men. Standard errors are the squared roots of the sums of squared Huber-White standard errors for blacks and whites, and appear in parentheses.

Table 4: Implied Effects of Incarceration and Child Support Policies on Employment							
and Labor Force Participation of Young Black Males OLS Employment Labor Force Participation							
<u>A. Ages 16-24</u>	<u>1</u>	<u>2</u>	<u>3</u>	<u><u>1</u></u>	<u>2</u>	<u>3</u>	
1. Lagged incarceration rate	-0.021		-0.018	-0.030		-0.024	
2. Child Support Policy Index		-0.045	0.035		-0.053	0.059	
<u>B. Ages 25-34</u>							
1. Lagged incarceration rate	-0.024		-0.025	-0.044		-0.047	
2. Child Support Policy Index		-0.059	-0.017		-0.080	-0.040	
Difference-in-Difference	E	mployme	nt	Labor Force Participat			
<u>A. Ages 16-24</u>	<u>1</u>	<u>2</u>	<u>3</u>	<u>1</u>	<u>2</u>	<u>3</u>	
1. Lagged incarceration rate	-0.033		-0.030	-0.045		-0.031	
2. Child Support Policy Index		-0.039	0.005		-0.026	0.026	
<u>B. Ages 25-34</u>							
1. Lagged incarceration rate	-0.030		-0.040	-0.040		-0.044	
2. Child Support Policy Index		-0.061	-0.004		-0.054	-0.042	

Note: These estimates are derived by multiplying regression coefficients from Tables 2 and 3 by difference in means of lagged incarceration rates and child support indices between 1979 and 2000 from Table 1.

Table 5: Hausman Test Statistics for Endogeneity of Lagged Incarceration Rate							
	Employ	vment		Labor Force Participation			
<u>A. Ages 16-24</u> Instrumental Variables	<u>1</u>	<u>2</u>	1	<u>2</u>			
1. Overcrowding litigation only	-3.439	-3.945 *	-3.829 *	-4.543 **			
	(2.764)	(2.883)	(2.441)	(2.540)			
2. Sentencing reform only	-8.527 ***	-5.442 (7.677)	-1.741 (3.314)	4.228 (6.583)			
3. Both	-0.881	-1.081	-1.644	-1.838			
	(2.392)	(2.450)	(2.139)	(2.189)			
<u>B. Ages 25-34</u> Instrumental Variables							
1. Overcrowding litigation only	0.469	-2.018	0.654	1.195			
	(2.301)	(2.299)	(1.902)	(1.959)			
2. Sentencing reform only	-1.850	0.166	-0.575	3.669			
	(3.130)	(5.891)	(2.574)	(4.859)			
3. Both group of variables	-0.671	-0.623	0.169	0.427			
	(1.849)	(1.889)	(1.371)	(1.393)			

The estimation of Hausman test statistics is described in the text. Huber-White standard errors are in parentheses. The estimates presented in column 1 are for equations that do not include the Child Support Index, while the ones in column 2 do include it.

Table 6: Child Support Policy Index and Child Support Outcomes						
Percent of casesTotal value ofwith collectionscollections						
Mean 1979	0.110	3.796				
Mean 2000	0.846	23.876				
Coefficient from regressions on Child Support Policy Index	0.099	2.991				
(Std.error)	(0.0003)	(0.0102)				
R ²	0.862	0.796				
Actual change 1979-2000	0.737	20.080				
Implied change 1979-2000	0.571	17.202				

Note: Equations are weighted by the numbers of black men aged 16-34 in each state. "Percentage of cases" is defined as the numbers of IVd cases with collections deflated by the number of single mothers in each state. "Total value of collections" is measured in thousands of dollars per single mother. All equations include state and time dummies.

Table A1. Instrumental Variables: Percentages of Black Men Affected By							
· · · · · · · · · · · · · · · · · · ·	Year						
	All Years	1981	1989	1995			
A. Prison Overcrowding Litigation							
Prefiling period	0.014	0.063	0.000	0.000			
Filing period	0.009	0.023	0.004	0.000			
Preliminary decision	0.033	0.058	0.037	0.000			
Final decision	0.062	0.058	0.117	0.076			
Further action	0.071	0.119	0.083	0.051			
Release	0.042	0.000	0.059	0.176			
B. Sentencing Reforms							
Presumptive guidelines	0.102	0.001	0.063	0.155			
Voluntary guidelines	0.050	0.000	0.110	0.156			
Appellate review	0.103	0.000	0.143	0.272			
Intermediate sanction	0.060	0.000	0.051	0.150			
Abolished parole	0.093	0.001	0.079	0.206			